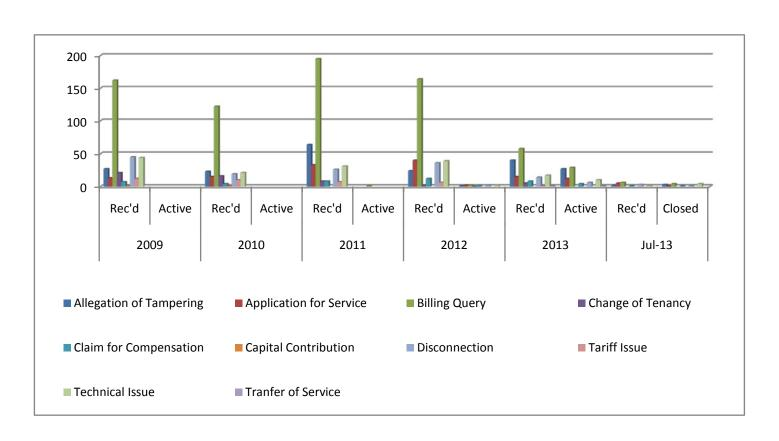
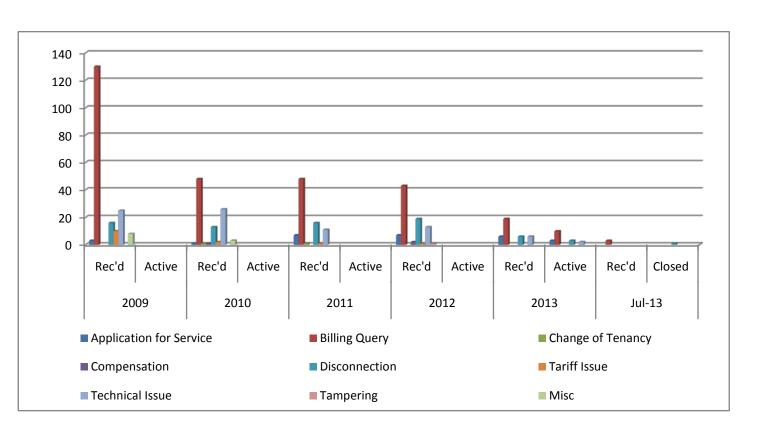
Complaint against GPL

Complaint Category	2009		2010		2011		2012		2013		Jul-13	
	Rec'd	Active	Rec'd	Closed								
Allegation of Tampering	27		23		64		24	1	40	27	2	3
Application for Service	13		15		33		40	2	15	12	5	1
Billing Query	162		122		195	1	164	2	58	29	6	4
Change of Tenancy	21		16		8		2	0	5			
Claim for Compensation	7		4		8		12	1	8	4	1	1
Capital Contribution	1		1									
Disconnection	45		19		26		36	2	14	6	3	1
Tariff Issue	12		10		7		6		1			
Technical Issue	44		21		31		39	2	17	10	1	4
Tranfer of Service									1	1		
TOTAL	332	0	231		372	1	323	10	159	89	18	14



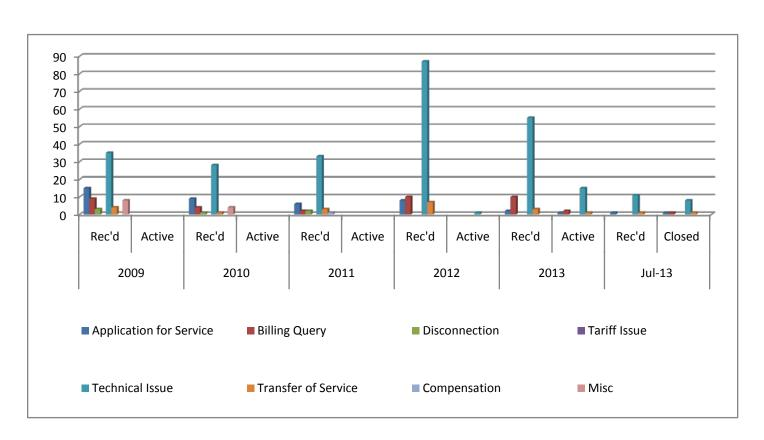
Complaint against GWI

Complaint Category	2009		2010		2011		2012		2013		Jul-13	
	Rec'd	Active	Rec'd	Closed								
Application for Service	3		1		7		7		6	3		
Billing Query	130		48		48		43		19	10	3	
Change of Tenancy			1		1							
Compensation			1				2					
Disconnection	16		13		16		19		6	3		1
Tariff Issue	10		2		1		1					
Technical Issue	25		26		11		13		6	2		
Tampering							1					
Misc	8		3									
TOTAL	192		95		84		86		37	18	3	1



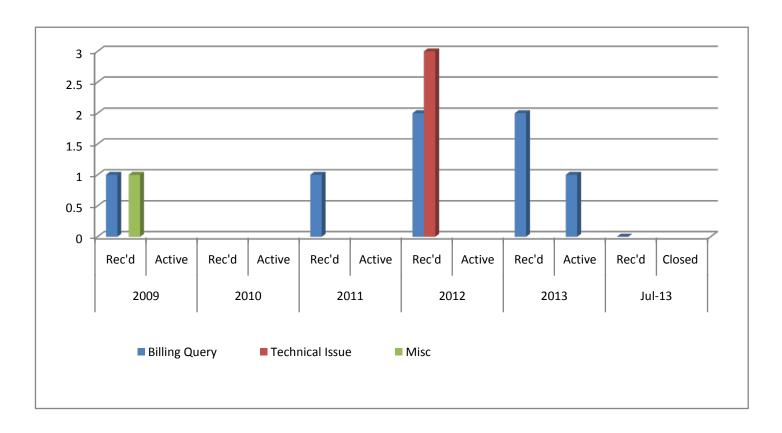
Complaint against GTT

Complaint Category	2009		2010		2011		2012		2013		Jul-13	
	Rec'd	Active	Rec'd	Closed								
Application for Service	15		9		6		8		2	1	1	1
Billing Query	9		4		2		10		10	2		1
Disconnection	3		1		2							
Tariff Issue												
Technical Issue	35		28		33		87	1	55	15	11	8
Transfer of Service	4		1		3		7		3	1	1	1
Compensation					1							
Misc	8		4									
TOTAL	74		47		47		112	1	70	19	13	11



Complaint against Digicel

Complaint Category	2009		2010		2011		2012		2013		Jul-13	
	Rec'd	Active	Rec'd	Closed								
Billing Query	1				1		2		2	1	0	
Technical Issue							3					
Misc	1											
TOTAL	2				1		5		2	1	0	



Total Complaints Received

Utilities	2009		2010		2011		2012		2013		Jul-13	
	Rec'd	Active	Rec'd	Closed								
GPL	332		231		372	1	323	10	159	89	18	14
GWI	192		95		84		86		37	18	3	1
GTT	74		47		47		112	1	70	19	13	11
DIGICEL	2				1		5		2	1		
TOTAL	600		373		504	1	526	11	268	127	34	26

